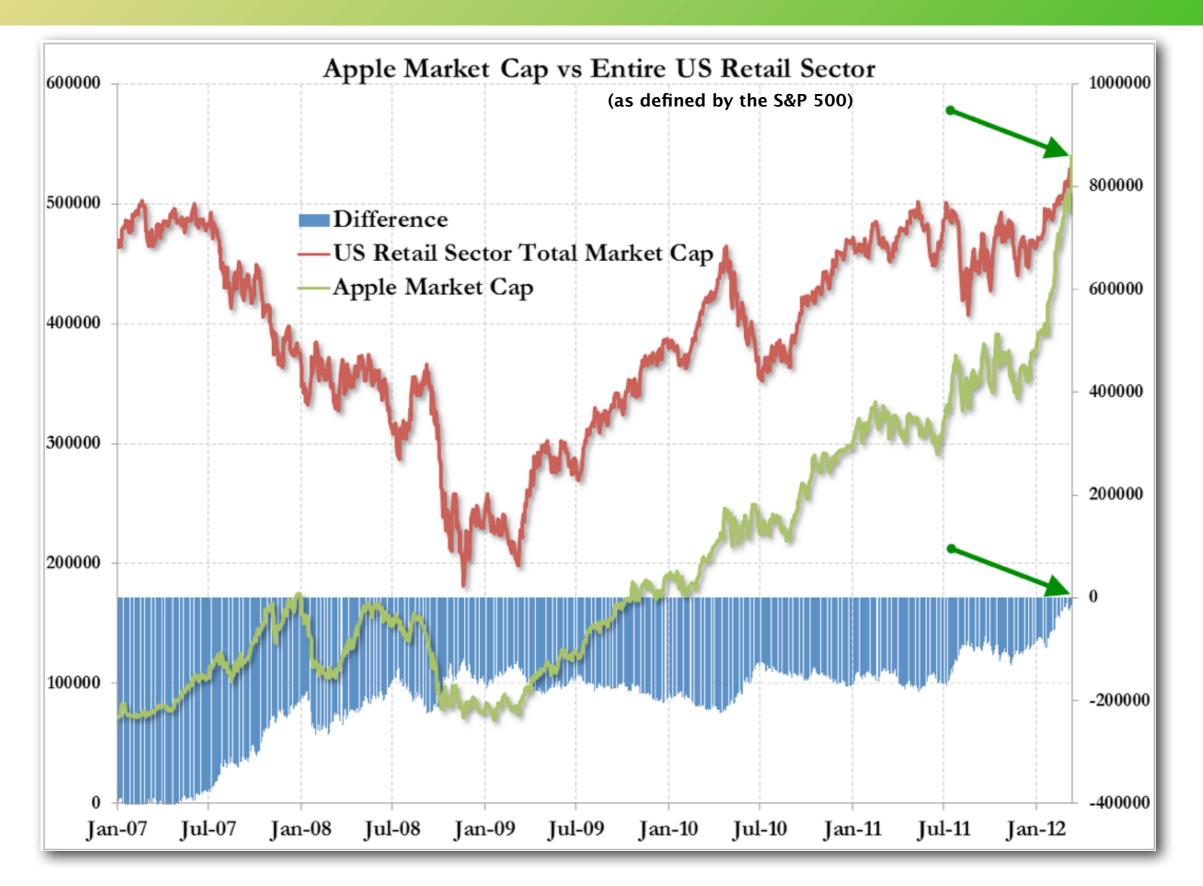
Having a Mobile App Presence: Necessary or Nice to Have?

Dr. Steven Muskal

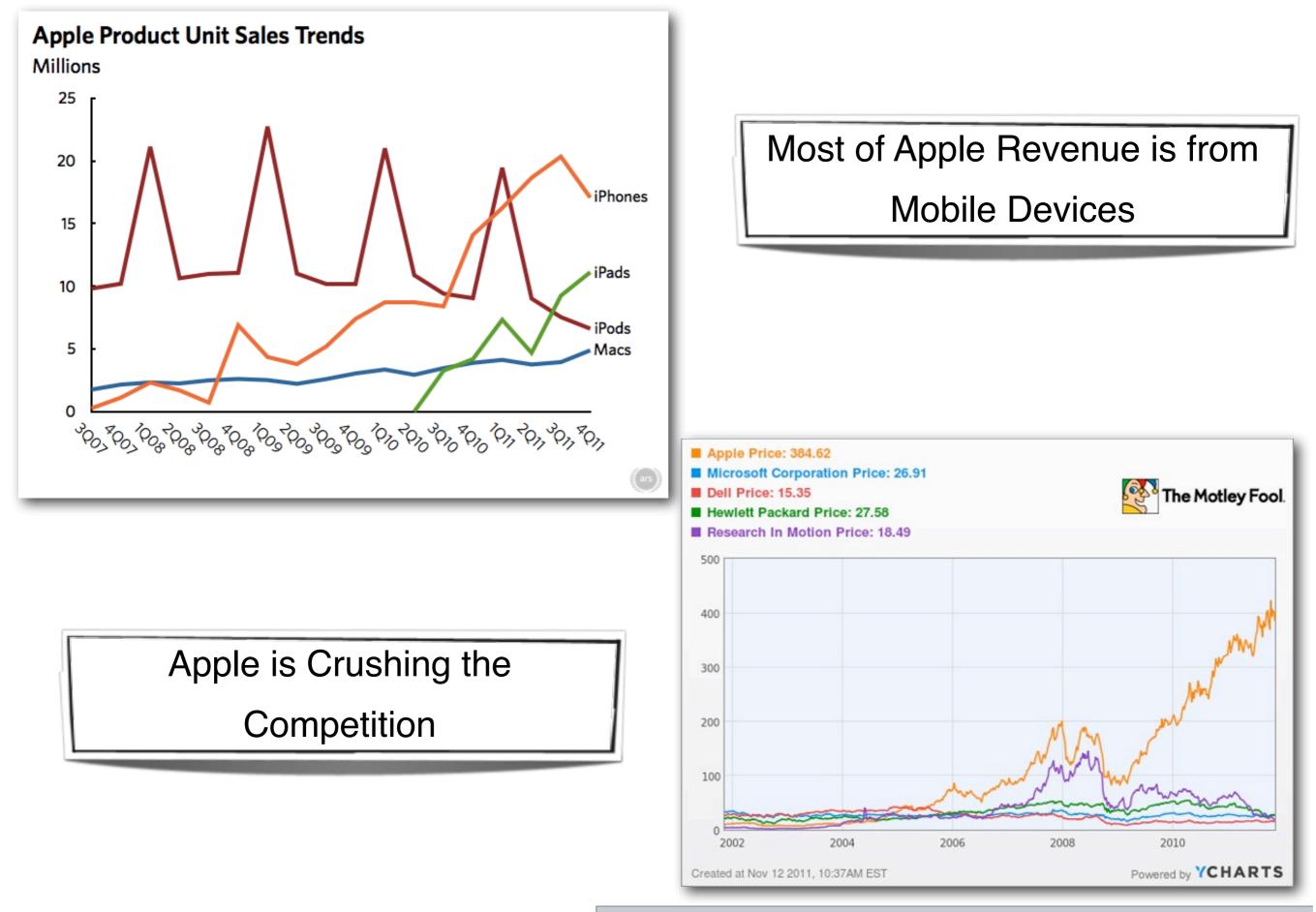
Chief Executive Officer Eidogen-Sertanty, Inc <u>smuskal@eidogen-sertanty.com</u>



Apple Market Cap = US Retail Sector Total Market Cap



Source: <u>http://www.zerohedge.com/news/its-official-apple-now-bigger-entire-us-retail-sector</u>



Thursday, March 15, 2012

Apple stock seen hitting \$718 on sales of 60M iPads, 134M iPhones in 2012

What if I had bought Apple stock instead?

Last updated April 1, 2012

http://kyleconroy.com/2010/04/apple-stock

| Product \$ | Release Date | Original Price | Stock Value Today- |
|--|--------------|----------------|--------------------|
| Apple PowerBook G3 250 (Original/Kanga/3500) | 1997-11-10 | \$5700.0 | \$731784 |
| Apple Xserve RAID | 2003-02-10 | \$5999.0 | \$500933 |
| Apple Mac Server G3 266 Minitower | 1998-03-02 | \$4499.0 | \$474055 |
| Apple Mac Server G3 300 Minitower | 1998-03-17 | \$4999.0 | \$454802 |
| Apple Power Macintosh G3 266 Minitower | 1997-11-10 | \$3000.0 | \$385149 |
| Apple PowerBook G3 292 (Wallstreet) | 1998-05-06 | \$4599.0 | \$363763 |
| Apple Mac Server G3 233 Minitower | 1998-03-02 | \$3349.0 | \$352881 |
| Apple PowerBook G3 300 (PDQ - Late 1998) | 1998-09-01 | \$4999.0 | \$351365 |
| Apple Xserve RAID (SFP) | 2004-01-06 | \$5999.0 | \$325493 |
| Apple Mac Server G3 333 Minitower | 1998-09-01 | \$4599.0 | \$323250 |
| Apple Xserve G4/1.33 DP (Slot Load) | 2003-02-10 | \$3799.0 | \$317227 |
| Apple Power Macintosh G3 233 Desktop | 1997-11-10 | \$2400.0 | \$308119 |
| Apple Power Macintosh G3 233 Minitower | 1997-11-10 | \$2400.0 | \$308119 |
| Apple Power Macintosh G3 266 Desktop | 1997-11-10 | \$2400.0 | \$308119 |
| Apple Mac Server G4 1.25 DP (MDD) | 2002-08-27 | \$3499.0 | \$282345 |
| Apple Mac Server G4 533 DP (Digital Audio) | 2001-01-09 | \$3999.0 | \$278790 |
| Apple Mac Server G3 400 (Blue & White) | 1999-01-05 | \$4999.0 | \$276745 |
| Apple Power Macintosh G4 1.25 DP (MDD) | 2002-08-13 | \$3299.0 | \$270947 |
| Apple Mac Server G3 450 (Blue & White) | 1999-06-01 | \$4999.0 | \$267602 |
| Apple PowerBook G4 1.0 17" (Al) | 2003-01-07 | \$3299.0 | \$266206 |
| Apple Mac Server G4 800 DP (Quicksilver) | 2001-09-08 | \$3799.0 | \$262104 |
| Apple Power Macintosh G3 300 Desktop | 1998-03-17 | \$2750.0 | \$250191 |

"Apple's iPad Sales Blow Past Projections"

San Jose Business Journal March 14, 2011



Sources: Company reports and the consensus estimate for Q4

FORTUNE

Apple sold 14.8M iPads in 2010

During the release of the <u>iPad 2</u> in March 2011, Steve Jobs said that just under 15 million iPads had been sold in the device's first nine months on the market — more than all other tablet PCs combined

Apple iPad Sales Projected to Hit 28 Million in 2011

DailyFinance

Posted 10:00 AM 09/09/10 http://srph.it/ak770A



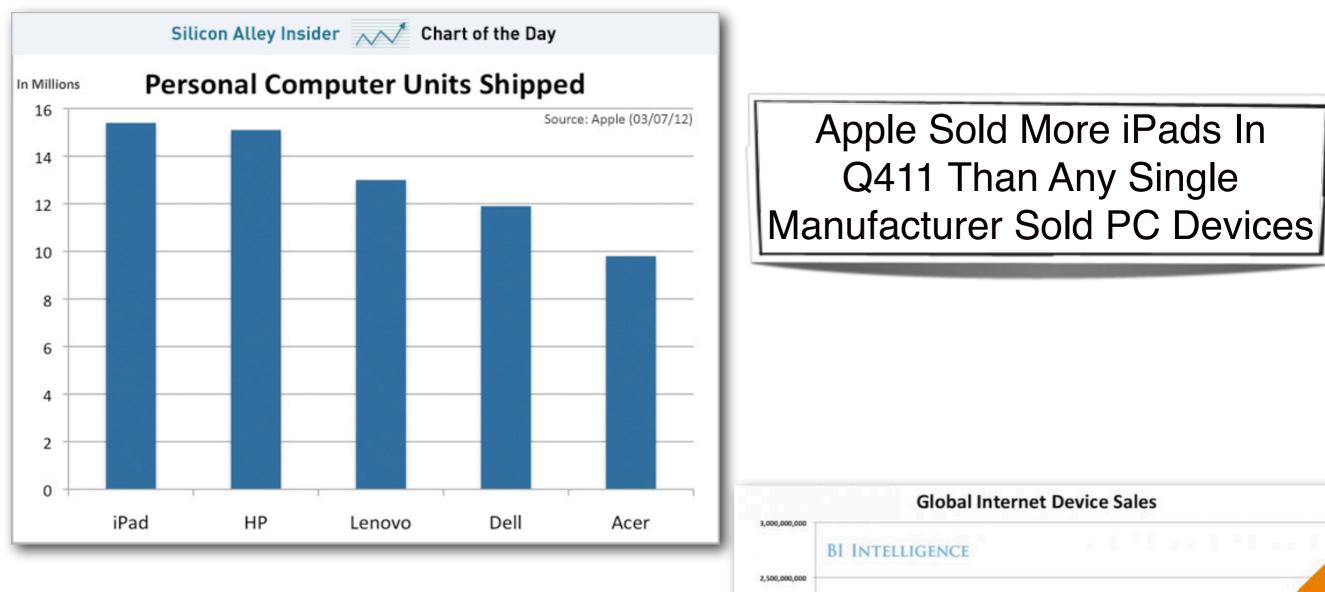
Apple sells 3 million new iPads in 3 days

By Jefferson Graham, USA TODAY

http://usat.ly/FQ40dD

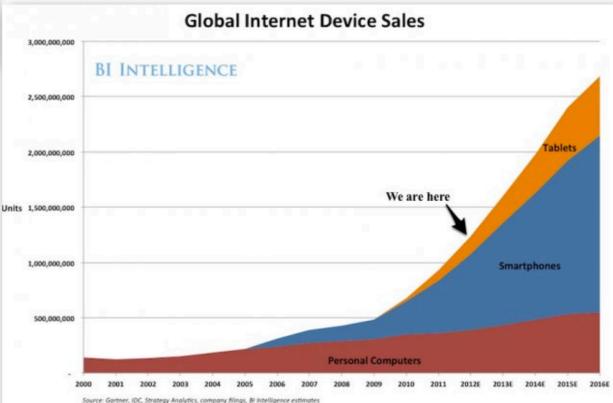
http://tech.fortune.cnn.com/2010/10/05/how-many-ipads-has-apple-really-sold/ http://www.publishersweekly.com/pw/by-topic/industry-news/financial-reporting/article/44882-ipad-total-nears-7-5-million.html http://www.dailyfinance.com/story/company-news/apple-ipad-sales-projected-to-hit-28-million-in-2011/19626822/

The Post-PC Revolution Is Here...

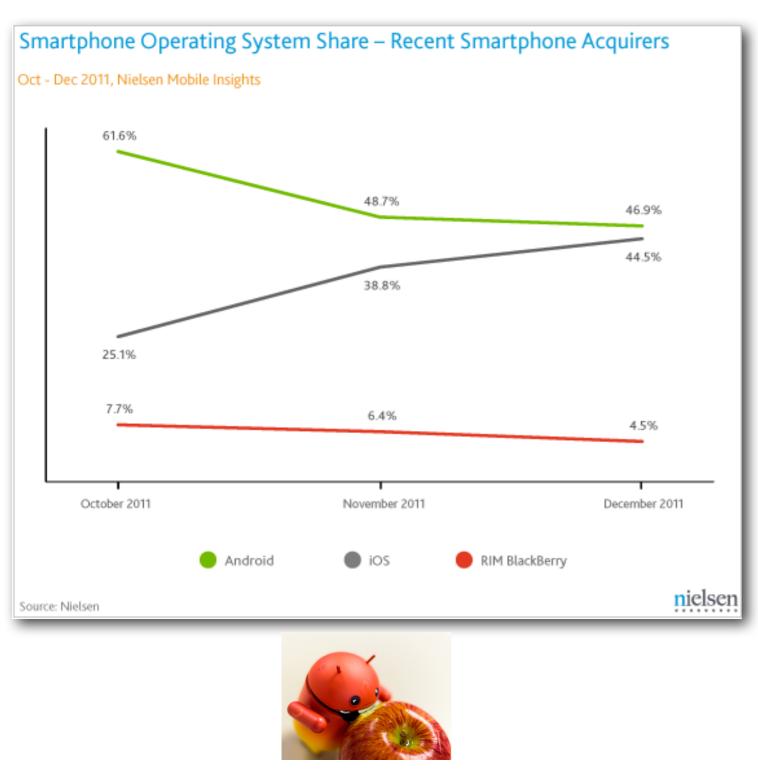


"Tablet Sales Will Blow Past PC Sales To Nearly 500 Million Units A Year By 2015"

http://articles.businessinsider.com/2012-02-14/tech/31057828_1_tablet-sales-post-pc-eralower-prices



iOS v. Android - The Numbers Vary

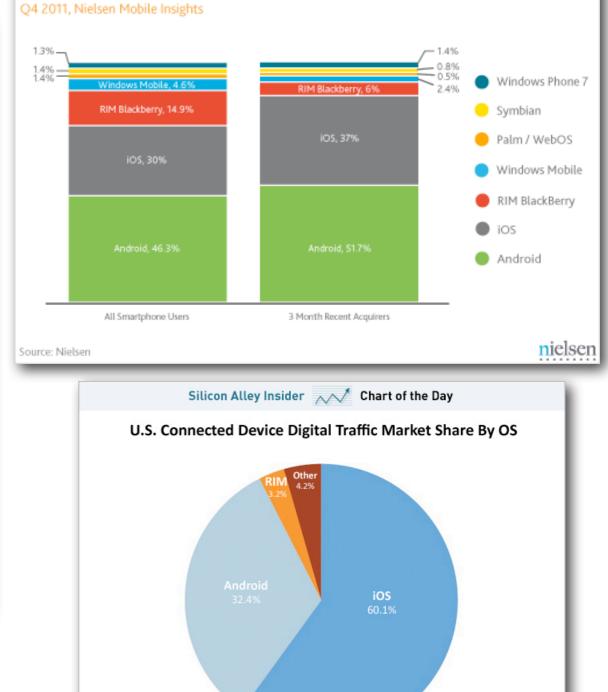


Operating System Share –

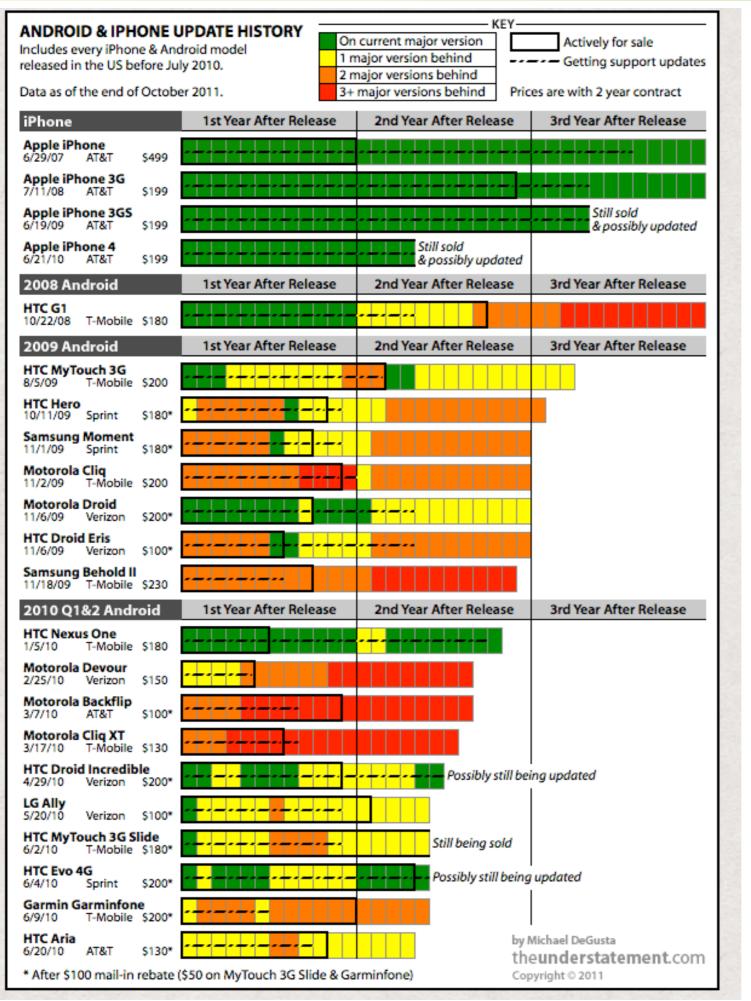
Source: comScore Device Essentials

Dec 2011; U.S.

All Smartphone Consumers vs. Recent Smartphone Acquirers (3Mo).



http://blog.nielsen.com/nielsenwire/consumer/more-us-consumers-choosing-smartphones-as-apple-closes-the-gap-on-android/ http://articles.businessinsider.com/2012-03-13/tech/31158768_1_ios-android-ipad



Advantages iOS

- Minimal fragmentation
- Nice development environment
- Better tablet support
- Apple is a powerhouse

"Apple App Store Generates Twice As Much Revenue As Android Market In 2011" Distimo

Advantages Android

- Java-based
- Several development

environments available

- Many powerful devices
- Many hardware vendors

http://techcrunch.com/2011/10/27/charted-android-fragmentation/

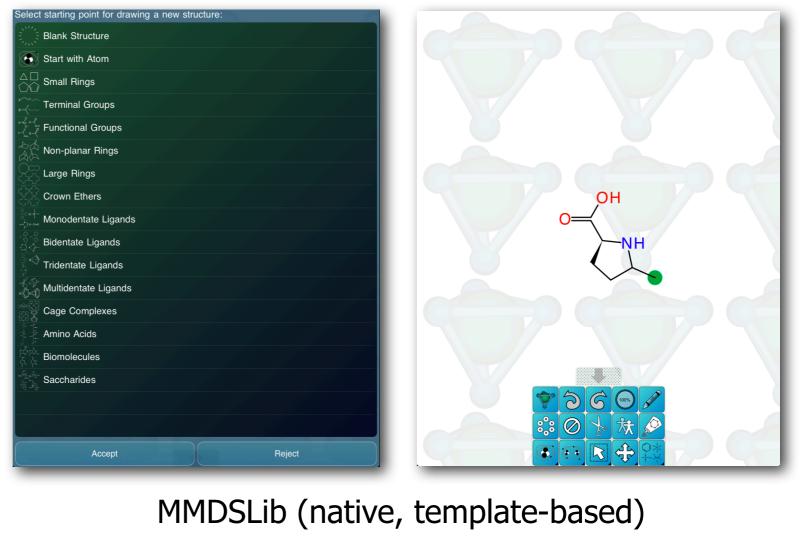
Web Apps v. Native Apps

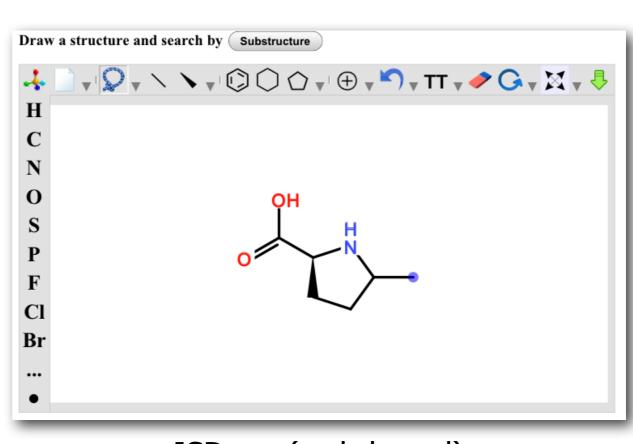
| Web Advantages | Web Disadvantages |
|------------------------|--|
| Central Management | InterApp Communication Difficult |
| Device Agnostic | Can't Maximize Device Features (e.g. Gestures & Motion) |
| No App Store Approval | URL exposed |
| HTML5 is very powerful | No App Store promotion |

Hybrid - Native Apps with WebViews



MobileReagents: > 6000 users 5% JSDraw/95% MMDS

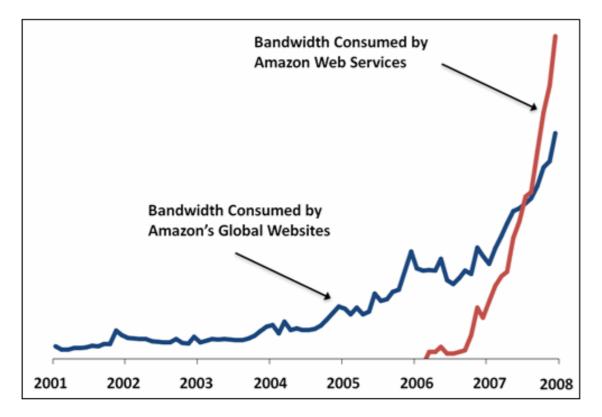




JSDraw (web-based)

The Cloud: Amazon AWS Growth

In January 2008, Amazon announced that the <u>Amazon Web Services</u> consume more bandwidth than its entire global network of <u>Amazon.com</u> retail sites



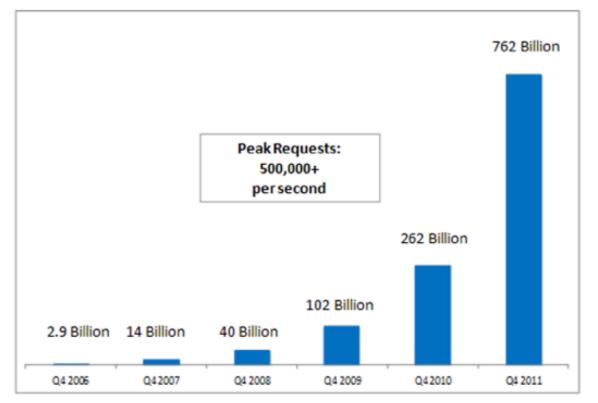
http://aws.typepad.com/aws/2008/05/lots-of-bits.html

AWS Free Usage Tier now includes Amazon MS-Windows Server EC2 instances

February 23, 2012

Amazon S3 grew 192% year-over-year

Total Number of Objects Stored in Amazon S3



Cloud Computing - In Practice

| AWS Management Console | Amazon EC2 | | | | | Steven | Muskal 🔻 Help 🔻 | | | |
|--|---|---|--|--|--|--------------------|-------------------|--|--|--|
| AWS Amazon Amazon S3 EC: | 2 Amazon Amazon Amazon Amazon Amazon CloudWatch Elastic MapReduce Cloud | n AWS Amazon Amazon Amazon Amazon SQ | szon AWS Amazon Amaz S IAM SNS SES | | AWS Amazon Storage Gateway SWF | | | | | |
| Navigation | Amazon EC2 Console Dashboard | | 0 0 | 0 0 - | | | | | | |
| Region: | | | - | | | | | | | |
| US East (Virginia) 🕶 | Getting Started | | - | My Resources | | • | | | | |
| EC2 Dashboard Events | To start using Amazon EC2 you will wa Amazon EC2 instance. | nt to launch a virtual server, known as a | an | You are using the following Amazon EC2 resources in the US East (Virginia) Region: | | | | | | |
| INSTANCES Instances | Laun | ch Instance 🚺 | | 5 Running Instances | | 5 Elastic IPs | | | | |
| Spot Requests | | | | 🕪 8 EBS Volumes | | S EBS Snapshots | | | | |
| Reserved Instances | Note: Your instances will la | unch in the US East (Virginia) region. | | 🦻 5 Key Pairs | k | 🖇 0 Load Balancers | | | | |
| AMIs Bundle Tasks | Service Health | | = | 👔 0 Placement G | roups | 3 Security Groups | | | | |
| ELASTIC BLOCK STORE | Comico Status | | | Events | | | - | | | |
| Volumes | Service Status | Details | | Events | | | | | | |
| Snapshots | Amazon EC2 (US East - N. Virginia) | EBS API errors | | 🥝 US East (Virginia): | a): No events | | | | | |
| NETWORK & SECURITY Security Groups | | View complete service heat | alth details | Related Links | | | | | | |
| Elastic IPs | Availability Zone Status | | | | | | | | | |
| Placement Groups | Current Status | Details | | Getting Started G | uide | | | | | |
| Load Balancers Key Pairs | 🧭 us-east-1a | Availability zone is operating normally | | Documentation | | | | | | |
| Network Interfaces | 🤡 us-east-1b | Availability zone is operating normally | | All EC2 Resources Forums | 5 | | | | | |
| | 🤣 us-east-1c | Availability zone is operating normally | | > Feedback | | | | | | |
| | 🤣 us-east-1d | Availability zone is operating normally | | Report an Issue | Report an Issue | | | | | |
| | 🤣 us-east-1e | Availability zone is operating normally | | | | | | | | |
| | | | | | | | | | | |
| | Avg CPU Utilization (Percent) | Avg Disk Reads (Bytes) | Avg Disk Write | s (Bytes) | Max Network In (Bytes) | Max Network Ou | it (Bytes) | | | |
| | | 30,000 20,000 10,000 0 3/23 3/23 3/23 03:00 03:30 | 4,000,000 3,000,000 2,000,000 1,000,000 0 3/2 03:0 | 3 3/23 | 250,000,000 200,000,000 150,000,000 50,000,000 0 3/23 3/23 03:00 03:30 | | | | | |
| | 03:00 03:30 | 03:00 03:30 | 03:0 | 0 03.30 | 03:00 03:30 | 03:0 | 0 03:30 | | | |



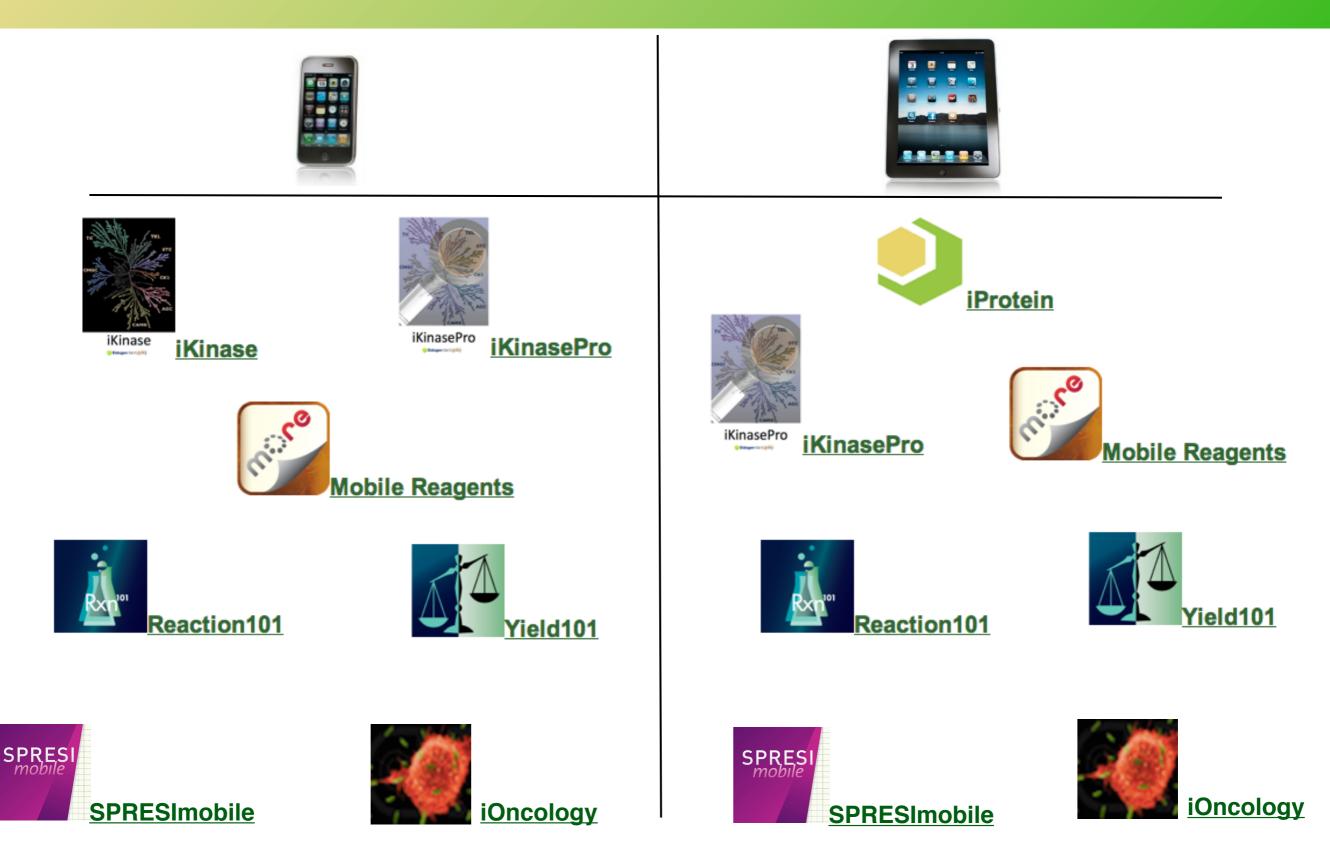
Mobile-Cloud Infrastructure

- Internet Connection (Wi-Fi or 3/4G)
- Database/WebServer (e.g. GoDaddy/HostGator)
 - Apache + php
 - mysql
- Application Server (Amazon Cloud-LAMP)
 - Apache + php, EC2 instances
 - mysql, RDS instances
 - ChemAxon JChem + JChemWebServices (includes tomcat/axis2, etc.)
 - InfoChem SPRESI Web Services
 - JSDraw (javascript)





Eidogen-Sertanty's iPhone and iPad Apps



* Reaction101, Yield101, and SPRESImobile - built collaboratively with Molecular Materials Informatics, Inc.



App Awareness is Not Automatic

COVER STORY

ELECTRONIC CHANNELS Companies Offer Many Ways To Learn About, Use, And Purchase Consumables

Mobile technology is starting to put product information in researchers' hands literally through smartphones and tablets that are now appearing in labs. And instrument suppliers are creating software applications, or apps, to help customers search for and use reagents and consumable products.

Agilent Technologies has apps for calculating liquid and gas chromatography parameters to determine equipment setups. Likewise, Thermo Scientific has a GC column selector tool. And Waters has a part selector app that allows users to select ultra-performance LC sample plates, vials, filters, and columns. Once users find a desired configuration, they can save or e-mail it, or place an order.

In biosciences, Life Technologies has mobile apps for cell imaging and viewing; plotting and comparing spectra; and calculating common scientific parameters. Merck Millipore has an app for finding filters and another for finding data and research reagents for histone modification and epigenetics research. Another app allows customers to view its EMD Chemicals catalog, with supporting product documents and pricing.

Aggregated information on commercially available chemicals is accessible through Eidogen-Sertanty's MObile REagents app, which integrates with the firm's other chemistry apps. The MORE app covers about 6 million compounds from more than 50 suppliers. Chemical structure searches are possible through a mobile device's camera and the app's optical structure recognition capability. And by using mobile devices' ability to scan and print bar codes, Eidogen-Sertanty is trying to enable local inventory management.

Although ubiquitous in

everyday life, mobile devices are just beginning to be adopted in the lab. "More and more companies are looking into bringing these devices into the labs," says Maurizio Bronzetti,

Eidogen-Sertanty's business development director. Cost may be an issue and security a concern, especially in regulated industries such as pharmaceuticals.

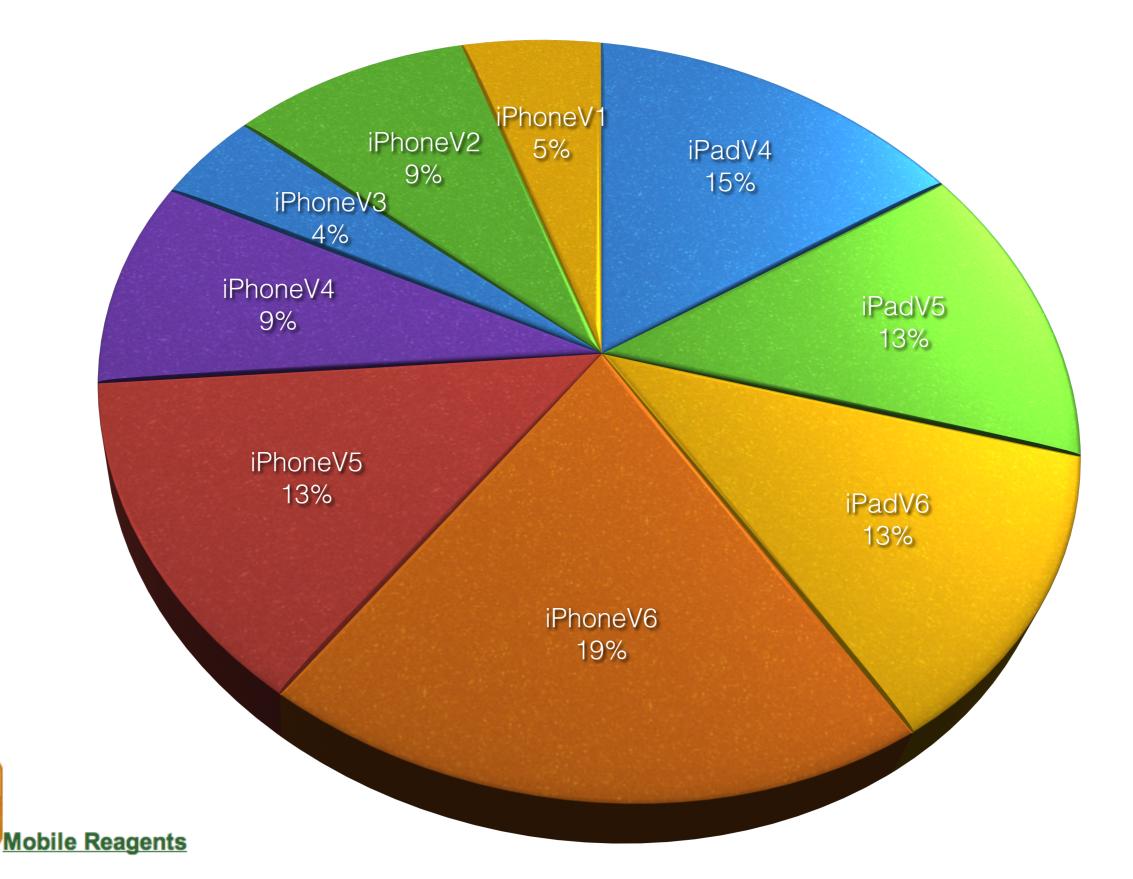
Even so, companies "recognize that bringing the device closer to the experiment has its advantages," Eidogen-Sertanty CEO Steven Muskal adds. And for scientists, "it is really important to be close to a device that gives them access to applications and content that helps them explore their ideas."



AT HAND A researcher uses the MORE app to search for chemicals.

Online ordering remains popular, and suppliers continue to improve their websites to make it simpler for customers to find what they need. The "find and decide experience." which may happen on a mobile device, is often apart from the "buy experience," says Larry Milocco, senior market development manager at Life Technologies. Many researchers shop from their desks, but an agent completes the purchase. "We are trying to look at how our customers want to connect with us," he adds.

Mobile Reagents: Devices and Versions



MobileApps: Worldwide Marketing Vehicles!

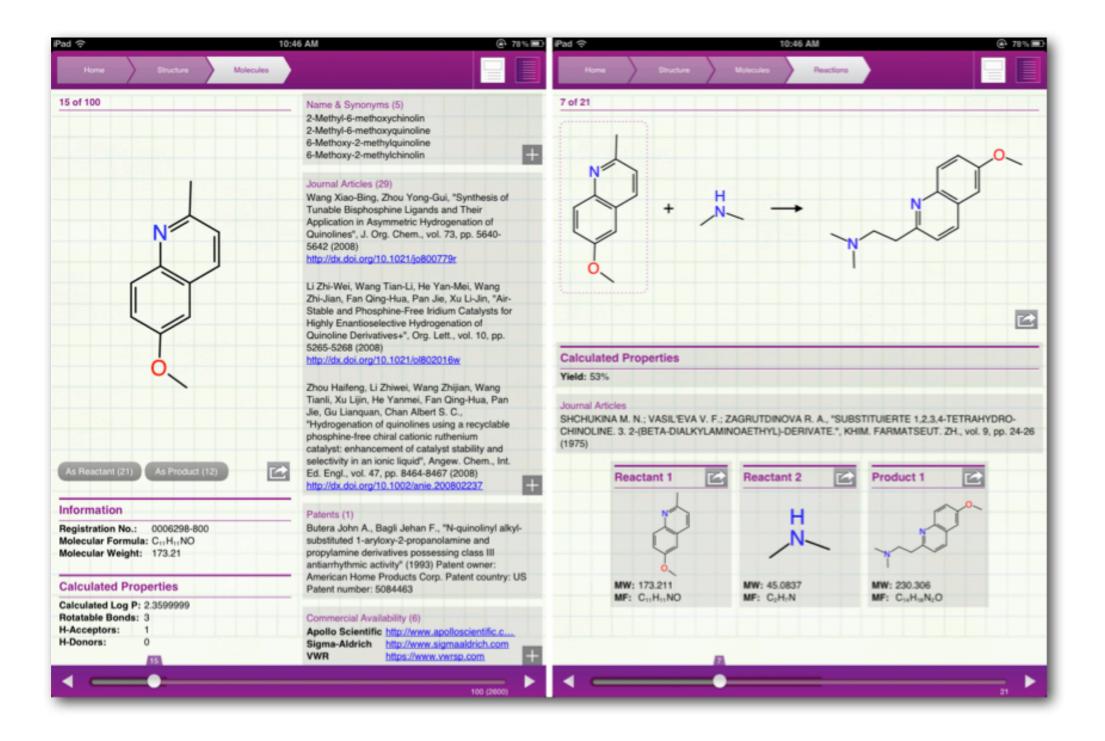


~ 25,000 People Use Eidogen Mobile Apps

New iPhone/iPad App - SPRESImobile



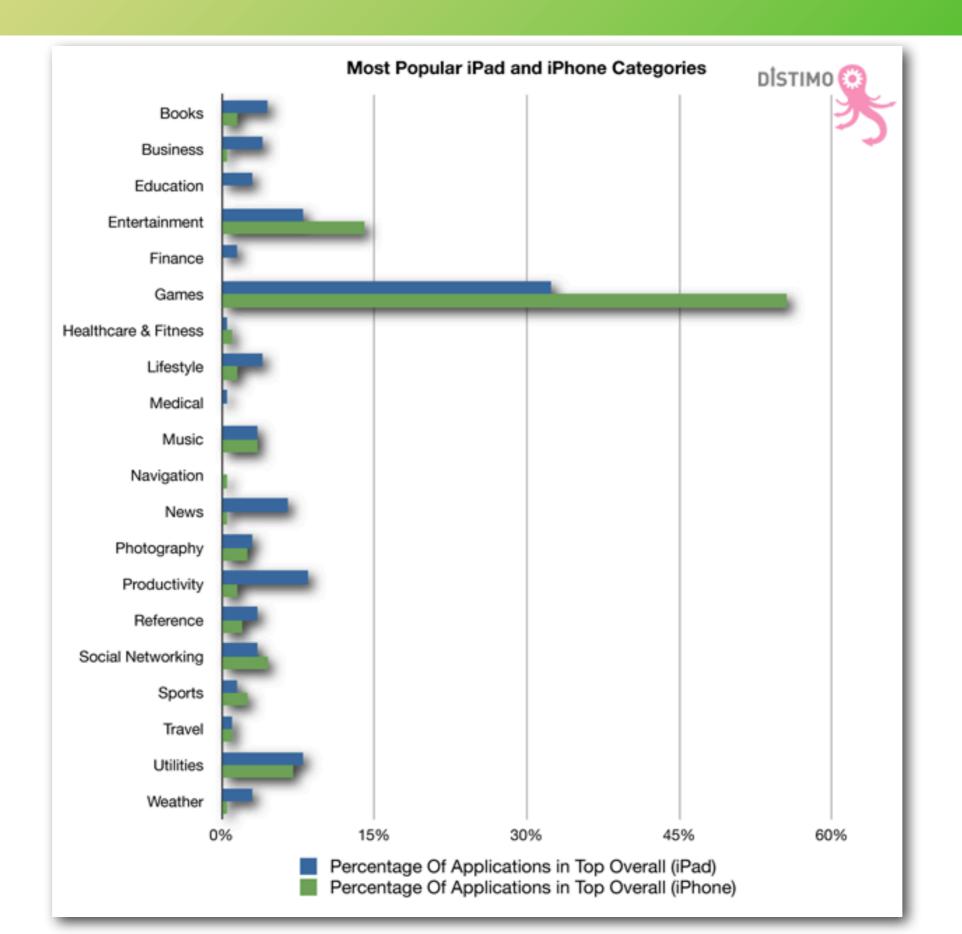
SPRESImobile: 410,000 Chemical Reactions Freely Available



Newly Submitted iPhone/iPad App - iOncology

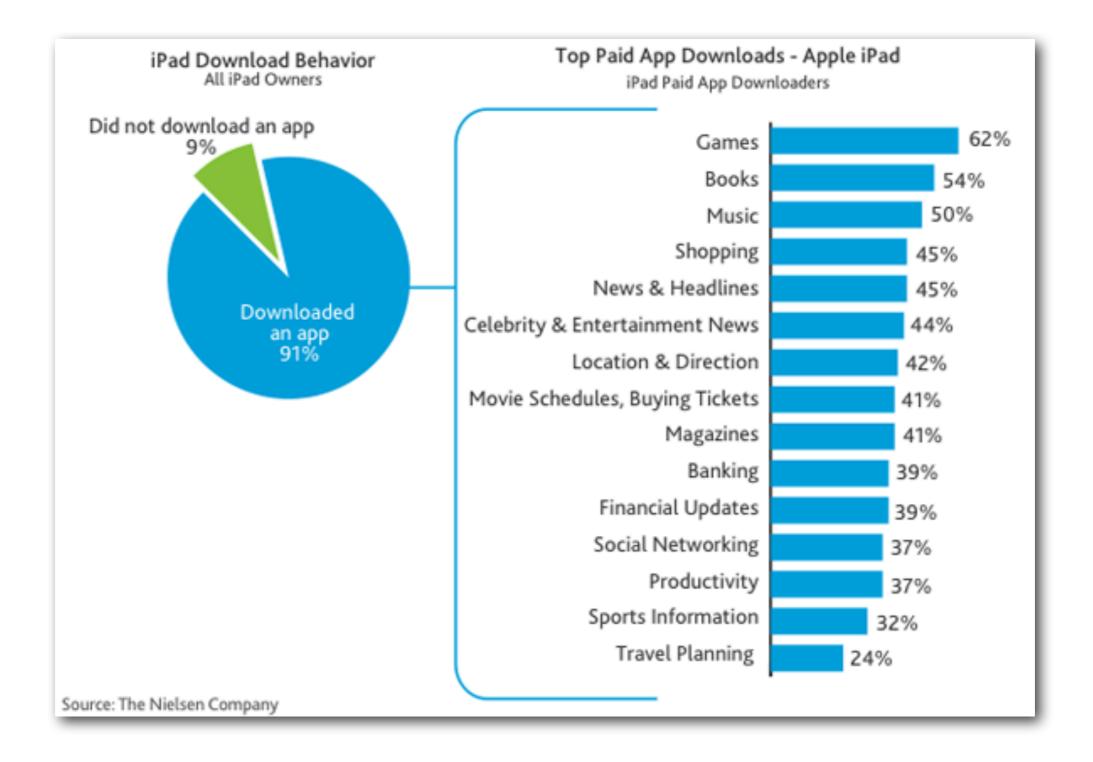
| 1 - Sector | OKB ID: 1377 | | | | |
|--|-------------------|------------------|--|----------------------------|---------|
| iOncology | Custom Str | ructure Search | Register for e-mail Alert | | |
| | | | | | |
| | | | o C C M | \bigcirc | |
| Q iOncology | | | HO ^{_NH} U | | |
| a (s) in OKB: 50 AVO: 5.59 STD: 0.90 Min: 4.00 Max: 7.30 adenocarcinoma | | | | | (|
| Dp(s) in OKB: 1553 AVG: 6.40 STD: 0.97 Min: 2.00 Max: 9.05 adenocarcinoma, non-small cell lung cancer | | | | | |
| Dp(s) in OKB: 24 AVG: 5.55 STD: 0.40 Min: 4.88 Max: 6.37 | | | OKB ID: 1377 | | |
| burkitt's lymphoma Dp(s) in OKB: 3 AVG: 5.43 STD: 0.20 Min: 5.20 Max: 5.70 | Target | Туре | Disease | Measure | |
| C carcinoma Dp(s) in OKB: 119 AVG: 5.65 STD: 0.92 Min: 3.00 Max: 8.91 | 11 targets | Cell- Based | colorectal carcinoma | IC50 | 1 (j |
| carcinoma (lung) Dp(s) in OKB: 28 AVG: 6.00 STD: 0.00 Min: 6.00 Max: 6.00 | 11 | Cell- | chronic myelogenous | | 1 |
| carcinoma, large cell lung cancer Dp(s) in OKB: 8 AVG: 5.26 STD: 0.92 Min: 4.60 Max: 7.07 | targets | Based | leukemia (cml) | IC50 | (1 |
| carcinoma, non-small cell lung cancer Dp(s) in OKB: 36 AVG: 6.93 STD: 0.88 Min: 5.00 Max: 8.37 | 11 | Cell- | | 1050 | 2 |
| carcinoma, small cell lung cancer Dp(s) in OKB: 122 AVG: 5.78 STD: 1.01 Min: 3.80 Max: 7.70 | targets | | carcinoma | IC50 | G |
| carcinoma/colorectal carcinoma Dp(s) in OKB: 38 AVG: 6.13 STD: 0.00 Min: 6.13 Max: 6.13 | 11 | Cell- | adenocarcinoma | IC50 | 2 |
| chronic myelogenous leukemia (cml) Dp(s) in OKB: 137 AVG: 5.85 STD: 0.42 Min: 4.30 Max: 6.40 | targets | Free | | | Q |
| colorectal adenocarcinoma Dp(s) in OKB: 708 AVG: 5.78 STD: 0.71 Min: 4.00 Max: 7.75 | Data extracted fr | rom the Eidogen- | -Sertanty Oncology Knowledgebase (OKB) |) as of Fri May 11 18:53:0 | 05 E |
| colorectal carcinoma Dp(s) in OKB: 947 AVG: 6.00 STD: 0.94 Min: 2.00 Max: 9.52 | | | | | - |
| cutaneous t cell lymphoma Dp(s) in OKB: 9 AVG: 6.54 STD: 0.59 Min: 5.58 Max: 7.35 | | | | | |
| cutaneous t cell lymphoma,mycosis fungoides Dp(s) in OKB: 9 AVG: 6.04 STD: 0.64 Min: 5.12 Max: 6.92 | Р. | | | | |
| cutaneous t-cell lymphoma, acute myelogenous leukemia, hodgkin's diseas Dp(s) in OKB: 420 AVG: 6.26 STD: 0.81 Min: 4.00 Max: 8.85 | з е , г | | | | |
| d | | | | | |
| ductal carcinoma Dp(s) in OKB: 98 AVG: 5.42 STD: 0.62 Min: 4.00 Max: 7.00 | | | | | |
| Structure Search | | | | | |

Significant Growth Opportunity in "Our" Space



April 7th, 2010

Almost All Tablet Owners Download Apps



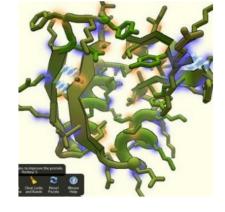
How About Mobile/Gaming + Drug Discovery...

Serious Dilemma - 7 Billion people depend on fewer than 500,000 people worldwide to discover and develop new medicines...

Consider this,

- Hundreds of Millions of Gamers Worldwide
- Hundreds of Millions of Smartphones+Tablets
- "Foldit Gamers Solve Riddle of HIV Enzyme within 3 Weeks"





Summary

- Post-PC revolution is here Go Mobile!
 - Apple sold \$3M iPad3 in the first weekend of its debut!
- Apps can be phenomenal marketing vehicles
 - People come to you, BUT don't expect large app revenue unless you tap into gaming
- Mobile and cloud computing pair well
 - Server-side cloud (infinite) computing is a great enabler
- Many opportunities remain, but be patient...
 - Don't expect 22.4M weekly users out of the gate

Acknowledgements

• Dr. Rajan Sharma and Prof. Stephan Schurer

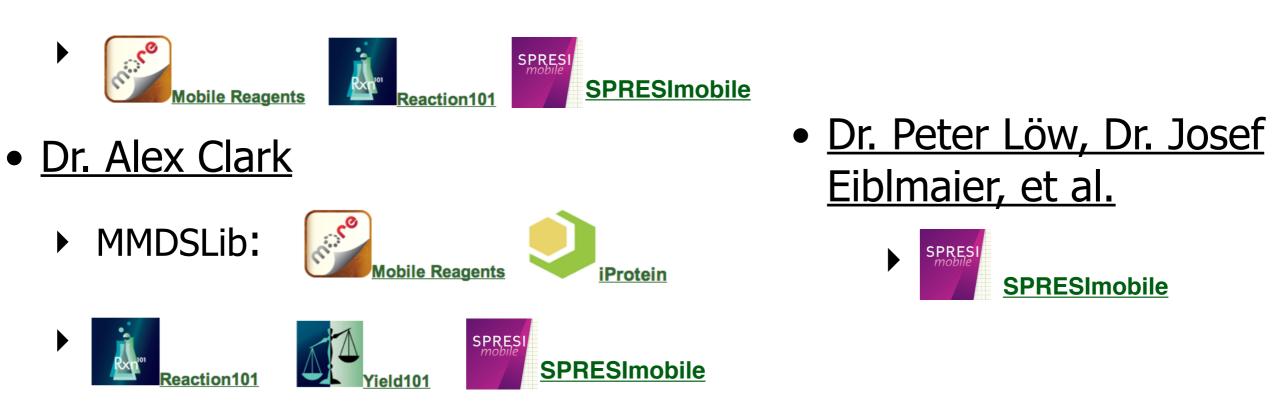






iOncology - Coming Soon!

• <u>Dr. Maurizio Bronzetti</u>



• Dr. Tony Yuan







